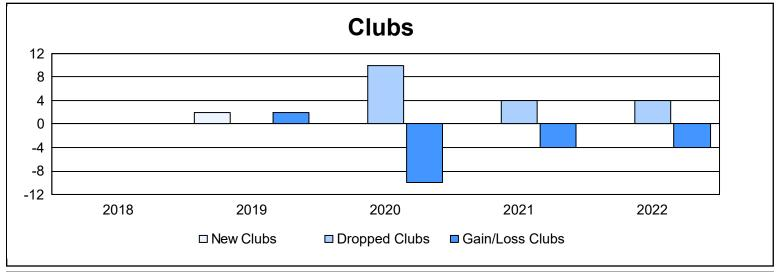
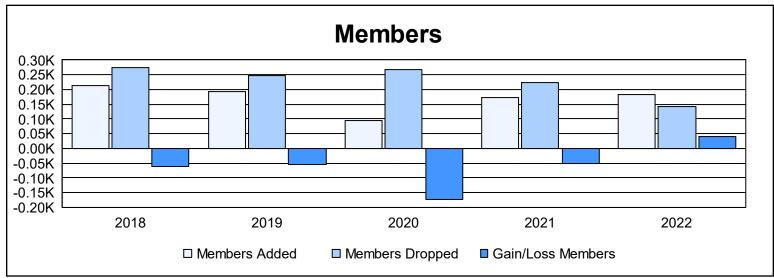
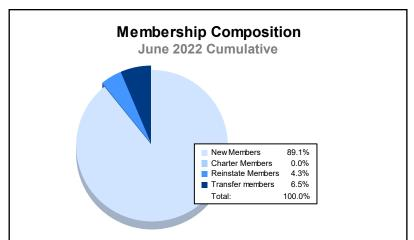
District 410 E

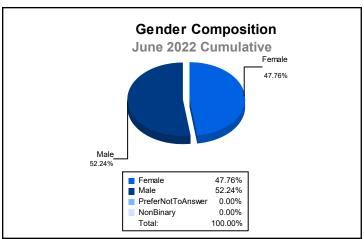
As of June 2022 Cumulative

Year	New Clubs	Dropped Clubs	Gain/ Loss Clubs	New Members	Charter Members	Reinstate Members	Transfer Members	Total Member Added	Total Members Dropped	Gain/ Loss Members
2017-2018	0	0	0	175	4	18	18	215	276	-61
2018-2019	2	0	2	125	49	6	14	194	248	-54
2019-2020	0	10	-10	69	1	11	12	93	266	-173
2020-2021	0	4	-4	145	4	14	9	172	222	-50
2021-2022	0	4	-4	164	0	8	12	184	143	41
Average	0	4	-3	136	12	11	13	172	231	-59









MBR0065 Page 2 of 2 9/12/2022 2:36:07PM